



Name





The 1,000 Books Before Kindergarten program is designed to help parents/caregivers prepare their children for one of life's big milestones: Kindergarten!

Research has proven that children get ready to read years before they begin their formal education. The most effective way to get your child ready to learn is to read to them!

HOW IT WORKS:

- 1. For every 100 books read, your child gets a free book to keep!
- 2. Record your books in this reading log to keep track of all books read.
- 3. Any book can be read more than once and recorded in the reading log.
- 4. Any Library Storytime can also be recorded in your reading log.

SOME TIPS:

- Have fun reading together!
- Take every opportunity to read with your child, tell and talk about stories, say nursery rhymes, and sing songs.
- Expose your child to a variety of different types of stories and vocabulary.
 Learning depends on repetition. It is good when children ask for favorite stories to be read over and over again, but also introduce new stories so your child experiences new words and concepts.



FIVE SIMPLE ACTIVITIES TO DEVELOP EARLY LITERACY SKILLS:


- 1. **Phonological Awareness**: the ability to hear and play with the smaller sounds in words.
- 2. **Vocabulary**: Knowing the meanings of words: things, feelings, concepts, ideas.
- 3. **Print Convention:** noticing print, knowing how to handle a book, and knowing how to follow the words on a page.
- 4. Background Knowledge: the prior knowledge the child has learned.
- 5. **Letter Knowledge:** knowing letters are different from each other, knowing their names and sounds, and recognizing letters everywhere.

Child's Age When 1,000 Books Before K is Started	Number of Books Read Per Day to complete 1,000 Books Before K	Number of Books Read Per Week to Complete 1,000 Books Before K
Birth -12 months	1 Book	4 Books
1 year	1 Book	5 Books
2 years	1 Book	7 Books
3 years	2 Books	10 Books
4 years	3 Books	20 Books



1-100 BOOKS

Color in a circle for each book read. When you get to 100, return to the library for a free book! Complete 10 sheets to get to 1000!







LIT TIP

Use Rhymes, Games and Songs

Children respond to rhymes, games and songs almost from birth. They don't need to understand the words for these moments to be learning experiences, especially when shared with mom or dad!

Storytimes @ the Pekin Public Zibrary

Books read during storytime can be recorded on your reading log!



Sign and Sing Storytime

Alternating Mondays at 10:30 a.m.

Preschool Storytime

Tuesdays at 10:00 a.m.

Toddler Time

Wednesdays at 10:00 a.m.

Baby Bounce

Thursdays at 10:00 a.m.

Garden Storytime


Fridays at 9:30 a.m.

Check our online event calendar at: pekinpubliclibrary.org



101-200 BOOKS

Color in a circle for each book read. When you get to 200, return to the library for a free book! Complete 10 sheets to get to 1000!





RHYMES & GAMES

HERE WE GO UP, UP, UP

Hankie Wave

You don't always need fancy toys. Even a cloth handkerchief or scarf will do! Hold a scarf or handkerchief about 12 inches over baby's head. Bring it close to her and then lift it farther away.

Watching the cloth wave back and forth at this age will boost your baby's ability to track and focus on objects.

For older children

Hold the scarf like a bullfighter and encourage your child to charge at it.
Allow the scarf to billow over him as he passes "through." Encourage your child to toss, catch and wave a scarf to music.
Show him how to change the style of scarf movement depending on the tempo of the music.

Here we go up, up, up

Here we go down, down, down

Here we go up, up, up

Here we go round and round


Lift your baby up and down according to directions. With older children, encourage them to copy your movements!





201-300 BOOKS

Color in a circle for each book read. When you get to 300, return to the library for a free book! Complete 10 sheets to get to 1000!





ROLL YOUR HANDS

Roll, roll, roll your hands As fast as fast can be. Do it now, let me see Do it now with me.

Roll your hands...as slowly as can be...

Other verses:
Clap your hands...
as loud as loud can be...

Tap your foot...
as softly as can be...

Shake your feet... as quickly as can be...

LIT TIP

Snuggle with a book!

When you hold your child close and look at a book together, your child will enjoy the snuggling and hearing your voice as well as the story. Feeling safe and secure with you while looking at a book builds their confidence and love of reading!

Bouncing Balloons

Hold a mylar balloon in front of your baby and bounce it up and down.


Watching the bobbing balloon helps your baby develop both visual focus and visual tracking skills.

Older children love throwing, catching and having fun all while developing eyehand coordination and motor skills!



301-400 BOOKS

Color in a circle for each book read. When you get to 400, return to the library for a free book! Complete 10 sheets to get to 1000!





STICKY BUSINESS

Tape a sheet of contact paper, sticky side up, onto your child's play table. Lay out a variety of decorating items, such as pompoms, scraps of paper and felt, stickers, small pictures, and feathers. Encourage your child to place the items onto the contact paper to create a sticky collage.

Book Suggestions

Can I Be Your Dog?

by Troy Cummings



Planes Go

by Steve Light Hickory

The Kissing Hand

by Audrey Penn

Peck, Peck, Peck
by Lucy Cousins



Llama Llama Red Pajama

by Ann Dewdney

Smiley Shark

by Ruth Galloway



I Went Walking

by Sue Williams

Crash, Splash and Moo

by Bob Shea

ZOOM, ZOOM, ZOOM

Zoom, Zoom, Zoom (rub hands together, back and forth, while pointing them up in the air)

We're going to the moon. Zoom, Zoom, Zoom.

We'll be there very soon.
If you want to take a trip,
Climb aboard my
rocket ship.
(pretend to climb a ladder)


Zoom, Zoom, Zoom We're going to the moon. 5, 4, 3, 2, 1 (crouch slowly on each number; count down on fingers)

BLAST OFF! (jump up!)



401-500 BOOKS

Color in a circle for each book read. When you get to 500, return to the library for a free book! Complete 10 sheets to get to 1000!









BLACK CAT

Black cat, black cat, sneak around,
Black cat, black cat, roll on the ground,
Black cat, black cat, climb up high,
Black cat, black cat, touch the sky,
Black cat, black cat, jump down low,
Black cat, black cat, touch your toe.

For Babies:

Black cat, black cat, sneak around
(run fingers around tummy)
Black cat, black cat, roll on the ground,
(roll hands)

Black cat, black cat, climb up high,

(move hands in climbing motion)

Black cat, black cat, touch the sky,

(stretch baby's arms up)

Black cat, black cat, jump down low,

(low lift or bounce)


Black cat, black cat, touch your toe.

(touch baby's toe)



501-600 BOOKS

Color in a circle for each book read. When you get to 600, return to the library for a free book! Complete 10 sheets to get to 1000!





Book Suggestions

Froggy Gets Dressed

by Jonathan London

The Starry Giraffe

by Andy Bergmann

Rosie's Walk

by Pat Hutchins

Don't Push the Button

by Bill Cotter

Mike Mulligan and His Steam Shovel

by Virginia Lee Burton

Knuffle Bunny: A Cautionary Tale

by Mo Willems

Chester

by Melanie Watt

Corduroy

by Don Freeman



FOOD FUN

Icy Bag:

Put two ice cubes in a sandwich-sized re-sealable plastic bag and place it on your child's high chair tray. Leave the bag unsealed, letting her explore the ice and the bag. Create a non-slippery area by placing a dishtowel over the surface.


Chef's Helper:

Let your child help in the kitchen. Pouring and stirring are easy ways they can assist you. While you are baking/cooking, talk about what you are doing and read the recipe out loud.



601-700 BOOKS

Color in a circle for each book read. When you get to 700, return to the library for a free book! Complete 10 sheets to get to 1000!





FIVE LITTLE DUCKS

Raise all the fingers of one hand, and one finger of the other hand.
Start singing this song:
Five little ducks went out one day
(sway or wave the five raised fingers)

Over the hills and far away (trace a hill in the air with your fingers)

Momma Duck said, 'Quack, quack, quack!'


But only four little ducks came back! (fold down one finger)

Repeat this song, and keep missing one duck and folding down one finger every time. In the end, send the momma duck to fetch all the little ducks.



701-800 BOOKS

Color in a circle for each book read. When you get to 800, return to the library for a free book! Complete 10 sheets to get to 1000!





KINDERGARTEN SIGHT WORDS CHECKLIST

Put a checkmark in the box next to each word as you find them in books. How many can you find?


out	
please	
pretty	
ran	
ride	
saw	
say	
she	
so	
soon	
that	
there	
they	
this	
too	
under	
want	
was	
well	
went	
what	
white	
who	
will	
with	
yes	

These are the 52 most commonly seen words in Kindergarten level books. When a child is able to master these words, it makes it easier for them to read the words and improves their fluency. Read these words to your child daily!



801-900 BOOKS

Color in a circle for each book read. When you get to 900, return to the library for a free book! Complete 10 sheets to get to 1000!





HERE IS THE BEEHIVE

Here is the beehive (make a fist)

Where are the bees?

Hiding inside where nobody sees!

Watch them come creeping out of the hive...

One, two, three, four, five! (release one finger at a time from the fist/hive)

BUZZ...ZZZ (wiggle fingers)

LIT TIP

Help your child review letters!

Take a stack of plastic cups and write a letter on each one. Line the cups up in a row, spreading them out a bit.

Give your child a small soft ball and instruct them to kick the ball toward the letter cups. When they knock down a cup, instruct them to say the name of the letter on the cup. For a more advanced version, say the letter and see if they can aim for the corresponding cup!

magic Zetter Painting

Use a white wax crayon and write letters on some white note cards.

Give your kids some watercolor paint and have them paint over the card.

Watch their eyes light up when a magic letter is revealed!


Magic letter is revealed!

Ask them what letter it is and what sound it makes!



901-1,000 BOOKS!!!

Color in a circle for each book read. When you get to 1000, return to the library for a free book! Complete 10 sheets to get to 1000!





You did it! You are amazing! Congratulations on finishing 1,000 Books Before Kindergarten! Return this reading log to the library for your reward!